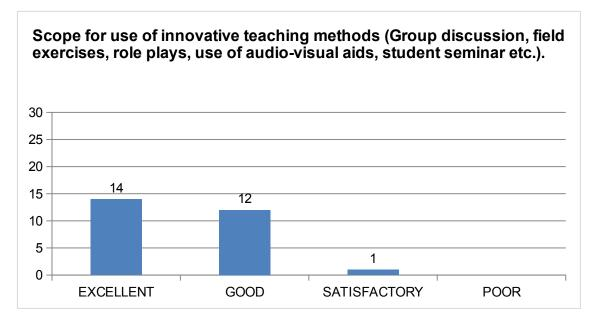
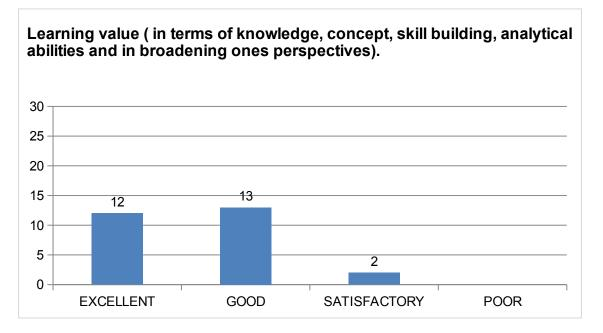
NAKSHALBARI COLLEGE Naxalbari : Darjeeling

Teachers' Feedback Analysis Total Teaching Members or respondents: 27

YEAR: 2019-2020

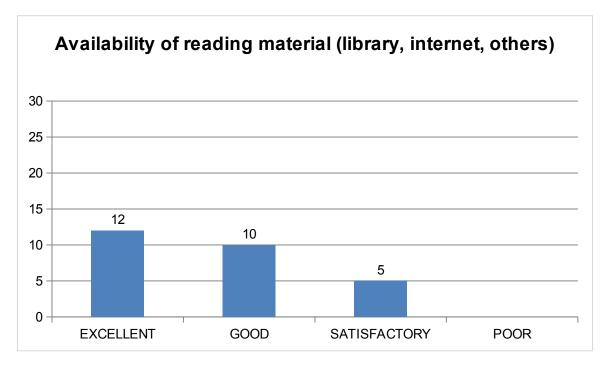


• In this chart 51% respondents rated excellent while 44% rated good and 05% rated satisfactory for Scope for use of innovative teaching methods.



• In this chart 44% respondents rated excellent while 48% rated good and 08% rated Satisfactory for learning value.

NAKSHALBARI COLLEGE Naxalbari : Darjeeling



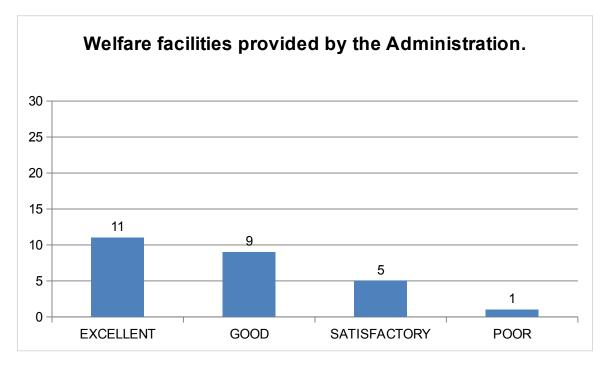
• In this chart 44% of respondents rated excellent while 37% rated good and 19% rated satisfactory for Availability of reading material.



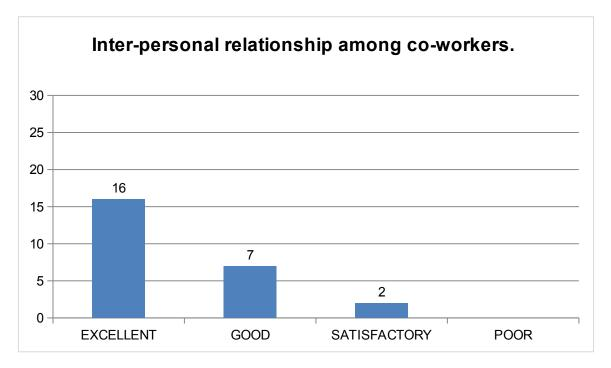
• In this chart 48% respondents rated excellent while 44% rated good and 08% rated satisfactory for Work place environment.

NAKSHALBARI COLLEGE

Naxalbari : Darjeeling



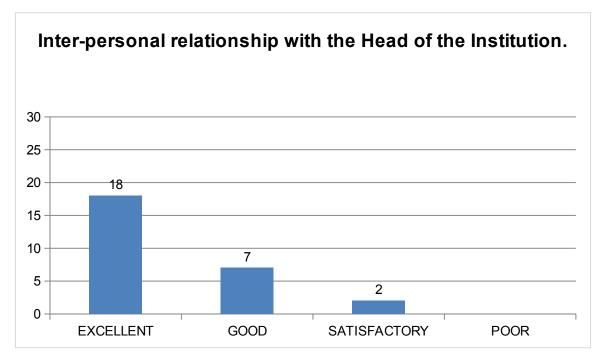
• In this chart 40% respondents rated excellent while 37% rated good, 18% rated satisfactory and 05% rated poor for Welfare facilities provided by the administration.



• In this chart 59% respondents rated excellent while 33% rated good and 08% rated satisfactory for Inter-personal relationship among co-workers.

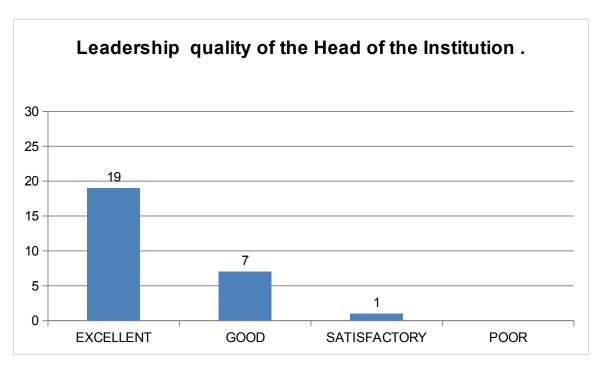
NAKSHALBARI COLLEGE

Naxalbari : Darjeeling



• In this chart 66% respondents rated excellent while 25% rated good and 09% rated satisfactory Inter-personal relationship with the Head of the Institution.

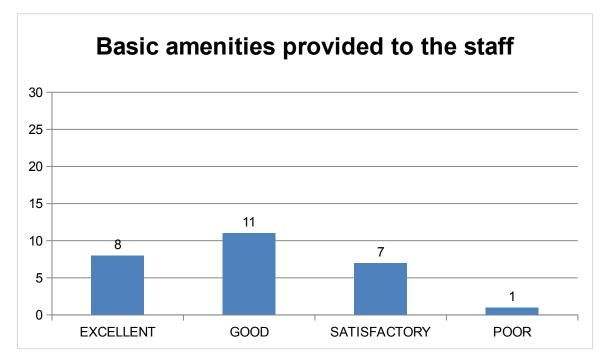
•



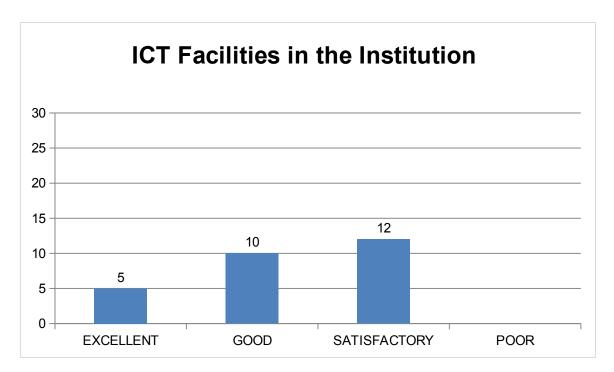
• In this chart 70% respondents rated excellent while 25% rated good and 05% rated satisfactory for Leadership quality of the Head of the Institution.

NAKSHALBARI COLLEGE

Naxalbari : Darjeeling



• In this chart 29% respondents rated excellent while 40% rated good, 26% rated satisfactory and 05% rated poor for Basic amenities provided to the staff.



• In this chart 18% respondents rated excellent while 37% rated good and 45% rated satisfactory for ICT facilities in the Institution.

NAKSHALBARI COLLEGE Naxalbari : Darjeeling

Analysis of Teachers feedback REPORT Session, 2019-20

The data received from the respondents, who are in this case the Teachers, show that in most of the cases the percentage of rating for excellent is more. Except for few areas the teachers have more or less rated on a positive note.

A very positive rating is visible in areas like leadership quality of the Head of the Institution, Inter-personal relationship with the Head of the Institution and inter-personal relationship among the co-workers.

It is also seen that around 0.5% of respondents rated poor in the areas like Welfare facilities provided by the administration, basic amenities provided to the staff and in other few areas.

However this may be overlooked considering the small percentage of rating.

The overall feedback shows that the respondents have given a positive rating. Few areas still need to be improved.